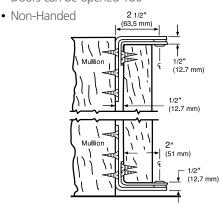
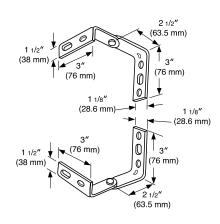
Wardrobe Pivots

327 – (ANSI A8782) – Heavy weight – steel – satin chrome (26D) plated

- For overlay doors 1 3/8" (35 mm) to 1 3/4" (44 mm) thick doors not exceeding 150 lbs. (60 Kg)
- Ideal for wardrobe doors
- Bearings take vertical and lateral loads
- Designed for mullion or face frame mounting
- Doors can be installed floor-to-ceiling
- Screw holes allow for vertical and horizontal adjustment
- Doors can be opened 180°







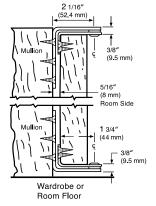
Catalog Number	26D EDP Number	Gauge		Flat Head Wood Screws/Per Set	Sets Per Box*	Sets Per Case	Carton Weight	
		Inches	(mm)				Lbs.	(Kg)
327	35-0043	.200	(5)	10 -12 x 1 1/4	1	20	34	(15.4)

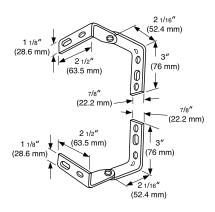
For other finishes contact factory.

342 – (ANSI A8783) – Standary duty – steel – plated or prime coated finishes

- For overlay doors 1 1/8" (28.6 mm) to 1 3/8" (35 mm) thick doors not exceeding 75 lbs. (34 Kg)
- Designed for mullion or face frame mounting
- Suitable for floor-to-ceiling doors
- Doors can be opened 180°
- Elongated screw holes for easy alignment
- Mortised door leaves Standard practice
- Bushings at the pivot point assure smooth, silent operation









Catalog Number	Gauge		Flat Head Wood Screws/Per Set	Sets Per Box*	Sets Per Case	Case Weight	
	Inches	(mm)				Lbs.	(Kg)
342	.131	(3.3)	10 -12 x 1	1	20	18	(8)